


RST®

OUTDOOR LIGHTING SOLUTIONS

Highest Protection Connectors Rated for North America



CONTENTS

RST® MINI	Introduction	Introduction – RST16 7			
	RST16i	Plug connectors, 2-5 poles	9		
	RST16i	Device connectors, 2-5 poles	10		
	RST16i	Distributors, 2-5 poles	11		
	RST16	Accessories	12		
RST® CLASSIC	Introduction	- RST20	13		
	RST20i2/3	Plug connectors, 2-3 poles	15		
	RST20i2/3	Device connectors, 2-3 poles	17		
	RST20i2/3	Distributors, 2-3 poles	19		
	RST20i4/5	Plug connectors, 4-5 poles	20		
	RST20i4/5	Device connectors, 4-5 poles	21		
	RST20i4/5	Distributors, 4-5 poles	22		
	RST20i6/7	Plug connectors, 6-7 poles	23		
	RST20i6/7	Device connectors 6-7 poles	24		
	RST20i6/7	Splitters 6-7 poles	25		
	RST25i3	Plug connectors, splitter, 3-pole	26		
	RST25i3	Device connector, 3-pole	27		
	RST25i5	Plug connectors, splitter, 5-pole	28		
	RST25i5	Device connector, 5-pole	29		
	RST16/20	Cable Assemblies	30		
	RST20/25	Accessories	31		
RST® POWER	Introduction	- RST50	33		
	RST50i4/5	Plug connectors, device connectors, 4-5 poles	34		
	RST50	Accessories	35		
Cable Glands	Cable Gland +	· Vented Plugs at a Glance	36		

3



FAST, EASY + SAFE INSTALLATION

If you could save 75% of the installation time of your electrical system what would you do with the extra time?

Would you win more projects, focus on expanding your operations, or perhaps develop a new product or service? Time saved is not the only benefit that the RST® pluggable connector system brings to your project. Standard interfaces and custom cable assemblies allow you to plan ahead with confidence. Respond quickly to change requests, reuse components, and ensure a long service life for the installation.

RST® SYSTEM OVERVIEW







SMART CODING

RST® connectors ensure the highest degree of safety and error-free installation with color and mechanical coding.

SYSTEM BENEFITS

- ► Waterproof against highpressure water jets
- Optional water seal for added protection when unmated
- ► Flexible & modular
- ► Fast installation & easy changes or expansions
- Resource-efficient
- Reusable & safe

FEATURES AT A GLANCE

- ► Type 4X / 6P
- ► Rated up to 600 V and 53 A
- Pre-assembled cable harnesses and distribution units
- Locking mechanism
- Color & mechanical coding

SUCCESS STORY

VERTICAL CITY FARM APPLICATION

To help with a new vertical farm installation, Wieland provided its customer with a waterproof, pluggable and easy to install electrical system for its grow lights. Our engineering department worked closely with the customer to come up with a **customized electrical architecture**. The pluggable nature of the installation **saved 70% of installation time** compared to what a typical pipe and wire installation would have required.

By providing our customer with **custom cable** harnesses, they could easily replicate the system in subsequent farms, knowing exactly the lengths and type of connectors they would need. This allowed the customer to expand their business quicker and gain customers faster than their competitor. In addition, the smart coding system of the connectors eliminated installation errors and did not require a special skills worker to be installed.

CONVENTIONAL INSTALLATION





20 MIN

STEPS:

POWER DISTRIBUTION:

- 1 Cut the cable to length
- 2 Strip the cable sheath
- Insert the cable into the junction box
- 4 Strip the wire insulation
- 5 Connect the individual wires
- 6 Close the junction box

LIGHTING INSTALLATION:

- Open the luminaire
- 2 Cut the cable to length
- 3 Insert the wire into the luminaire
- 4 Strip the wire insulation
- (5) Connect the individual wires
- 6 Close the luminaire

PLUGGABLE INSTALLATION FROM WIELAND WITH RST®





4 MIN

STEPS:

POWER DISTRIBUTION:

Cable assemblies made to order based on your specifications

Plug into distribution block

LIGHTING INSTALLATION:

1 Plug & turn on!

ADDITIONAL ADVANTAGES OVER CONVENTIONAL INSTALLATION:

- + Touch-safe
- + Simple cable layou
- + Plug & play replacement of devices
- + Easy expansions or modifications
- + Reusable
- + Smart coding
- + Integrated locking and strain relief

THREE SIZES FIT ANY APPLICATION





Greatest amount of energy for power-intensive applications.

4 and 5 poles, Rated to 600 V, 53 A



RST® CLASSIC

All-purpose connector with the broadest portfolio

2 to 7 poles, Rated to 600 V, 20 A (25 A)



RST® MINI

Small connector for extremely confined spaces

2 to 5 poles, Rated to 600 V, 16 A

ENCLOSURE RATINGS EXPLAINED

IP Ratings:

IP65 Dust tight & protected against water from a nozzle

IP66 Dust tight & protected against powerful jets of water

IP67 Dust tight & protected against temporary submersion (30min)

IP68 Dust tight & protected against extended submersion

IP69 Dust tight & protected against high temperature, high pressure water, and steam

Type Ratings:

Type 4 Protection against dust, ice and hose-directed water

Type 4X Type 4 protection + protection against corrosion

Type 6 Protection against dust, ice and temporary submersion

Type 6P Type 6+ protection against prolonged submersion (1.8m; 24h)

All Wieland RST® connectors have a Type 4X, Type 6P or both types of protection!



FEATURES

- + 2 to 5 poles
- + Rated up to 600 V and 16 A
- + Mechanical + color coding
- + Locking mechanism
- + Protection up to Type 4X / 6P

APPLICATIONS

- + Outdoor and high moisture environments
- + Small spaces
- + Great for luminaire connection

RST16i2









Mechanical coding (pole configuration based on female connector)

black

light gray

light blue

turquoise

signal brown

Operating voltage (application)

up to 600 V

RST16i3











Mechanical coding (pole configuration based on female connector)

black

light gray

leaf green

light blue

turquoise

signal brown

Operating voltage (application)

up to 600 V

RST16i4





Mechanical coding (pole configuration based on female connector) black light gray signal brown up to 600 V Operating voltage (application)

RST16i5







Mechanical coding (pole configuration based on female connector)	black	light gray	turquoise	signal brown
Operating voltage (application)		up to	600 V	

RST16I, CONNECTOR, 2-5 POLES

SCREW CONNECTION

TECHNICAL DATA						
	2/3 F	Poles	4/5 Poles			
	IEC	c(UL)us	IEC	c(UL)us		
Cable Ø	5.0 - 9.5 mm 7.1 - 13		1 - 13 mm			
Voltage	250/400 V	600 V	250/400 V	600 V		
Current	16 A		16 A			
Wire Size	0.25 - 1.5 mm ²	24 - 16 AWG	0.25 - 2.5 mm ²	22 - 16 AWG		
Protection	IP69	Type 4X	IP69	Type 4X / 6P		
Disconnect Under Load		300 Vac / 16 A		350 Vac / 16 A		

female male



straight, for cables Ø 5-9.5 mm		female	male
Color of coding	Poles	Part no	Part no.
■ black	2	46.031.4554.1	46.032.4554.1
□ light gray	2	46.031.4554.0	46.032.4554.0
■ light blue	2	46.031.4554.9	46.032.4554.9
turquoise blue	2	46.031.4551.6	46.032.4551.6
■ signal brown	2	46.031.4551.4	46.032.4551.4

female male



straight, for cables Ø 5-9.5 mm		female	male	
Color of coding	Poles	Part no.	Part no.	
■ black	3	46.031.4553.1	46.032.4553.1	
□ light gray	3	46.031.4553.0	46.032.4553.0	
■ leaves green	3	46.031.4555.7	46.032.4555.7	
■ light blue	3	46.031.4553.9	46.032.4553.9	
■ turquoise blue	3	46.031.4550.6	46.032.4550.6	
signal brown	ว	4C 021 4EE0 4	46 022 4EEO 4	

female male





straight, for cables Ø 7.1-13 mm		female	male
Color of coding	Poles	Part no.	Part no.
■ black	4	46.051.4554.1	46.052.4554.1
□ light gray	4	46.051.4554.0	46.052.4554.0
■ signal brown	4	46.051.4551.4	46.052.4551.4

female male





straight, for cables Ø 7.1-13 mm		female	male
Color of coding	Poles	Part no.	Part no.
■ black	5	46.051.4553.1	46.052.4553.1
□ light gray	5	46.051.4553.0	46.052.4553.0
■ turquoise blue	5	46.051.4553.6	46.052.4553.6
■ signal brown	5	46.051.4550.4	46.052.4550.4

RST16I, DEVICE CONNECTOR, 2-5 POLES

SCREW CONNECTION

TECHNICAL DATA 2/3 Poles 4/5 Poles IEC IEC c(UL)us $_{\text{c}} (U_{\underline{L}})_{\text{us}}$ **Thread Size** M16 M20 Voltage 250/400 V 600 V 250/400 V 600 V Current Wire Size 0.25 - 1.5 mm² 24 - 16 AWG 0.25 - 2.5 mm² 22 - 16 AWG Protection IP69 Type 4X Type 4X / 6P Disconnect Under Load 300 Vac / 16 A 350 Vac / 16 A

female male





standard, straight, M16		female	male	
Color of coding	Poles	Part no.	Part no.	
■ black	2	46.031.5054.1	46.032.5054.1	
□ light gray	2	46.031.5054.0	46.032.5054.0	
■ light blue	2	46.031.5054.9	46.032.5054.9	
■ turquoise blue	2	46.031.5051.6	46.032.5051.6	
signal brown	2	46.031.5051.4	46.032.5051.4	

female male





standard, straight, M16		female	male	
Color of coding	Poles	Part no.	Part no.	
■black	3	46.031.5053.1	46.032.5053.1	
□ light gray	3	46.031.5053.0	46.032.5053.0	
■ leaves green	3	46.031.5055.7	46.032.5055.7	
■ light blue	3	46.031.5053.9	46.032.5053.9	
turquoise blue	3	46.031.5050.6	46.032.5050.6	
signal brown	3	46.031.5050.4	46.032.5050.4	

female male





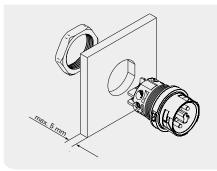
standard, straight, M20		female	male
Color of coding	Poles	Part no.	Part no.
■ black	4	46.051.5054.1	46.052.5054.1
□ light gray	4	46.051.5054.0	46.052.5054.0
■ signal brown	4	46.051.5051.4	46.052.5051.4

female male





standard, straight. M20		female	male
Color of coding	Poles	Part no.	Part no.
■ black	5	46.051.5053.1	46.052.5053.1
□ light gray	5	46.051.5053.0	46.052.5053.0
■ light blue	5	46.051.5053.9	46.052.5053.9
■ turquoise blue	5	46.051.5053.6	46.052.5053.6
■ signal brown	5	46.051.5050.4	46.052.5050.4





TWIST PROTECTION

The flat section on the the thread prevents the connector from rotating!

Product	Hole Size	D	d	Panel thickness
RST16i	M16	16.2 ± 0.1	14.6 ± 0.1	5 mm
RST16i	M20	20.4 ± 0.1	19.4 ± 0.1	5 mm

RST16I, DISTRIBUTOR, 2-5 POLES

TECHNICAL DATA					
	2/3 F	Poles	4/5 Poles		
	IEC	c (UL) us	IEC	c (UL) us	
Cable Ø	5.0 - 9	.5 mm	7.1 - 1	3 mm	
Voltage	250/400 V	600 V	250/400 V	600 V	
Current	16 A		16	16 A	
Wire Size	0.25 - 1.5 mm ²	24 - 16 AWG	0.25 - 2.5 mm ²	22 - 16 AWG	
Protection	IP69	Type 4X	IP69	Type 4X / 6P	
Disconnect Under Load	_	300 Vac / 16 A	_	350 Vac / 16 A	



distribution block 11 / 20, parallel connection, with fastening option to mounting plate 06.562.5853.0 / 06.562.5853.1

Color of coding	Poles	Part no.
■ black	2/3	46.030.1253.1
□ light gray	2/3	46.030.1253.0
■ leaves green	3	46.030.1255.7
■ light blue	2/3	46.030.1253.9
■ turquoise blue	2/3	46.030.1250.6
■ signal brown	2/3	46.030.1250.4



compact distributor 11 / 30, parallel connection, with fastening option

Color of coding	Poles	Part no.
■ black	2/3	
□ light gray	2/3	
■ leaves green	3	Please contact us for part numbers
■ light blue	2/3	and options.
■ turquoise blue	2/3	
■ signal brown	2	



distribution block 1 $\!\!\!\! I$ / 20, parallel connection, with fastening option to mounting plate 06.562.5853.0 / 06.562.5853.1

Color of coding	Poles	Part no.	
■ black	4/5	46.050.1253.1	
□ light gray	4/5	46.050.1253.0	
■ light blue	5	46.050.1253.9	
■ turquoise blue	5	46.050.1253.6	
■ signal brown	4/5	46.050.1250.4	



compact distributor 11 / 30, parallel connection, with fastening option

tompact distributor 11/00, paratict connection, with fastering option					
Color of coding	Poles	Marking of poles Part no.			
■ black	4/5				
□ light gray	4/5				
■ light blue	5	Please contact us for part numbers			
■ turquoise blue	5	and options.			
■ signal brown	4/5				

RST16, ACCESSORIES



Cover piece, tethered		for male	for female
Color	Poles	Part no.	Part no.
■ black	2/3	06.563.8953.1	06.563.8753.1
□ light gray	2/3	06.563.8953.0	06.563.8753.0
■ black	4/5	06.563.9353.1	06.563.9153.1
□ light gray	4/5	06.563.9353.0	06.563.9153.0





Cover piece, untethered		for male	for female
Color	Poles	Part no.	Part no.
■ black	2/3	06.563.8853.1	06.563.8653.1
□ light gray	2/3	06.563.8853.0	06.563.8653.0
■ black	4/5	06.563.9253.1	06.563.9053.1
□ light gray	4/5	06.563.9253.0	06.563.9053.0






Sealing ring

Color	Ø size	Part no.
■ black	5.0 - 9.5 mm	06.562.0583.0
■ black	7.1 - 13 mm	06.561.8383.0





Color	Part no.
■ black	06.562.5853.1
□ light gray	06.562.5853.0



Sample case, RST16i3

Part no.

99.674.0000.0



Sample case, RST16i5

Part no.

99.675.0000.0

12



FEATURES

- + 2 to 7 poles
- + Rated up to 20 A and 600 V
- + 25 A option
- + Mechanical + color coding
- + Optional integrated contact seal
- + Protection up to Type 4X / 6P

APPLICATIONS

- + Outdoor and high-moisture environments
- + Higher electrical loads
- + Ideal for greenhouses and vertical farms
- + Anywhere fast changes and modular designs are need
- + Applications in protection class II and extra-low voltage for LED technology

RST20i2







Mechanical coding (pole configuration based on female connector)	black	light gray	pebble gray	signal brown
Operating voltage (application)		up to	600 V	

Operating voltage (application)

RST20i3









Mechanical coding (pole configuration based on female connector)	black	light gray	leaf green	light blue	signal brown
---	-------	------------	------------	------------	--------------

Operating voltage (application)

up to 600 V

RST20i4





Mechanical coding (pole configuration based on female connector)	black	light gray	signal brown
Operating voltage (application)		up to 600 V	

RST20i5











Mechanical coding (pole configuration based on female connector)	black	light gray	turquoise	light blue	yellow	signal brown
Operating voltage (application)			up to	600 V		

RST20i6



Mechanical coding (pole configuration based on female connector)	turquoise
Operating voltage (application)	up to 600 V

RST20i7







Mechanical coding (pole configuration based on female connector)	black	light gray	turquoise	light blue
			6001/	

Operating voltage (application)

up to $600\,\mathrm{V}$

RST25i3



Mechanical coding (pole configuration based on female connector)	Concrete gray
Operating voltage (application)	up to 600 V

RST25i5



Mechanical coding (pole configuration based on female connector)	Concrete gray
Operating voltage (application)	up to 600 V

RST20I, CONNECTOR, 2/3 POLES

FECHNICAL DATA					
	2/3 P	oles (screw)	2/3 Poles (spring)		
	IEC	c (UL) us	IEC	c (U) us	
Cable Ø	6 - 10 mm / 10 - 14 mm / 13 mm - 18 mm				
Voltage	250/400 V	600 V	250/400 V	600 V	
Current	20 A	20 A	20 A	20 A (USA) 15 A (Canada)	
Wire Size	0.75 - 6 mm ²	16 - 10 AWG (③ 16-12 AWG)	0.50 - 2.5mm ²	20 - 14 AWG	
Protection	IP69	Type 4X / 6P	IP69	Type 4X/6P	
Disconnect Under Load		400 Vac / 20 A (USA) 350 Vac / 20 A (Canada)		N/A	

female

male



Straight, for cables Ø 6-10 mm

Color of coding	Poles	Screw connection		Spring clamp c	onnection
		female	male	female	male
■ black	2	96.021.4053.1	96.022.4053.1	96.021.0053.1	96.022.0053.1
□ light gray	2	96.021.4053.0	96.022.4053.0	96.021.0053.0	96.022.0053.0
pebble gray	2	96.021.4050.8	96.022.4050.8	96.021.0050.8	96.022.0050.8
signal brown	2	96.021.4051.4	96.022.4051.4	96.021.0051.4	96.022.0051.4

female

male





Straight, for cables Ø 10-14 mm

Color of coding	Poles	Screw connection		Spring clamp co	nnection
		female	male	female	male
■ black	2	96.021.4153.1	96.022.4153.1	96.021.0153.1	96.022.0153.1
□ light gray	2	96.021.4153.0	96.022.4153.0	96.021.0153.0	96.022.0153.0
pebble gray	2	96.021.4150.8	96.022.4150.8	96.021.0150.8	96.022.0150.8
■ signal brown	2	96.021.4151.4	96.022.4151.4	96.021.0151.4	96.022.0151.4

female

male





Straight, for cables Ø 6-10 mm

Color of coding	Poles	Screw connection		Spring clamp c	onnection
		female	male	female	male
■ black	3	96.031.4053.1	96.032.4053.1	96.031.0053.1	96.032.0053.1
□ light gray	3	96.031.4053.0	96.032.4053.0	96.031.0053.0	96.032.0053.0
■ leaves green	3	96.031.4055.7	96.032.4055.7	96.031.0055.7	96.032.0055.7
■ light blue	3	96.031.4053.9	96.032.4053.9	96.031.0053.9	96.032.0053.9
signal brown	3	96.031.4051.4	96 032 4051 4	96.031.0051.4	96 032 0051 4

female

male





Straight, for cables Ø 10-14 mm

Color of coding	Poles	Screw connection		Spring clamp connection		
		female	male	female	male	
■ black	3	96.031.4153.1	96.032.4153.1	96.031.0153.1	96.032.0153.1	
□ light gray	3	96.031.4153.0	96.032.4153.0	96.031.0153.0	96.032.0153.0	
■ leaves green	3	96.031.4155.7	96.032.4155.7	96.031.0155.7	96.032.0155.7	
■ light blue	3	96.031.4153.9	96.032.4153.9	96.031.0153.9	96.032.0153.9	
signal brown	3	96.031.4151.4	96 032 4151 4	96.031.0151.4	96.032.0151.4	

female

male





Straight, for cables Ø 13-18 mm

Color of coding	Poles	Screw connection		Spring clamp co	onnection
		female	male	female	male
■ black	3	96.031.4553.1	96.032.4553.1		
□ light gray	3	96.031.4553.0	96.032.4553.0		
■ leaves green	3	96.031.4555.7	96.032.4555.7	96.031.0555.7	96.032.0555.7
■ light blue	3	96.031.4553.9	96.032.4553.9	96.031.0553.9	96.032.0553.9

RST20I, CONNECTOR, 2/3 POLES

TECHNICAL DATA					
	2/3 P	Poles (screw)	2/3 Poles (spring)		
	IEC	c (UL) us	IEC	c (UL) us	
Cable Ø	6 - 10 mm / 10 - 14 mm				
Voltage	250/400 V	600 V	250/400 V	600 V	
Current	20 A	20 A	20 A	20 A (USA) 15 A (Canada)	
Wire Size	0.75 - 6 mm ²	16 - 10 AWG (③ 16-12 AWG)	0.50 - 2.5mm ²	20 - 14 AWG	
Protection	IP69	Type 4X / 6P	IP69	Type 4X/6P	
Disconnect Under Load		400 Vac / 20 A (USA) 350 Vac / 20 A (Canada)		N/A	

female

male





angled 90°, for cables Ø 6-10 mm

Color of coding	Poles	Screw Connection		Spring Clamp Connection		
		female	male	female	male	
■ black	2	96.023.4053.1	96.024.4053.1	96.023.0053.1	96.024.0053.1	
□ light gray	2	96.023.4053.0	96.024.4053.0	96.023.0053.0	96.024.0053.0	
■ pebble gray	2	96.023.4050.8	96.024.4050.8	96.023.0050.8	96.024.0050.8	
■ signal brown	2	96.023.4051.4	96.024.4051.4	96.023.0051.4	96.024.0051.4	

female

male





angled 90°, for cables Ø 10-14 mm

Color of coding	Poles	Screw connection		Spring clamp connection			
		female	male	female	male		
■ black	2	96.023.4153.1	96.024.4153.1	96.023.0153.1	96.024.0153.1		
□ light gray	2	96.023.4153.0	96.024.4153.0	96.023.0153.0	96.024.0153.0		
■ pebble gray	2	96.023.4150.8	96.024.4150.8	96.023.0150.8	96.024.0150.8		
■ signal brown	2	96.023.4151.4	96.024.4151.4	96.023.0151.4	96.024.0151.4		

female

male



angled 90°, for cables Ø 6-10 mm

angled 50, for capies & 0-10 inin								
Color of coding	Poles	Screw connection		Spring clamp connection				
■ black	3	96.033.4053.1	96.034.4053.1	96.033.0053.1	96.034.0053.1			
□ light gray	3	96.033.4053.0	96.034.4053.0	96.033.0053.0	96.034.0053.0			
■ leaves green	3	96.033.4055.7	96.034.4055.7	96.033.0055.7	96.034.0055.7			
■ light blue	3	96.033.4053.9	96.034.4053.9	96.033.0053.9	96.034.0053.9			
■ signal brown	3	96.033.4051.4	96.034.4051.4	96.033.0051.4	96.034.0051.4			

female

male





angled 90°, for cables Ø 10-14 mm

angled 50; for cables & 10 14 mm							
Color of coding	Poles	Screw connection		Spring clamp c	onnection		
■ black	3	96.033.4153.1	96.034.4153.1	96.033.0153.1	96.034.0153.1		
□ light gray	3	96.033.4153.0	96.034.4153.0	96.033.0153.0	96.034.0153.0		
■ leaves green	3	96.033.4155.7	96.034.4155.7	96.033.0155.7	96.034.0155.7		
■ light blue	3	96.033.4153.9	96.034.4153.9	96.033.0153.9	96.034.0153.9		
signal brown	3	96.033.4151.4	96.034.4151.4	96.033.0151.4	96.034.0151.4		

Technical details are subject to change

RST20I, DEVICE CONNECTOR, M20, 2/3 POLES

TECHNICAL DATA							
	2/3 P	oles (screw)	2/3 Pole	s (spring)			
	IEC	c (UL) us	IEC	c (UL) us			
Thread Size		M	120				
Voltage	250/400 V	600 V	250/400 V	600 V			
Current	20 A	20 A	20 A	20 A (USA) 15 A (Canada)			
Wire Size	0.75 - 6 mm ²	16 - 10 AWG (⑤ 16-12 AWG)	0.50 - 2.5mm ²	20 - 14 AWG			
Protection	IP69	Type 4X / 6P	IP69	Type 4X/6P			
Disconnect Under Load		400 Vac / 20 A (USA) 350 Vac / 20 A (Canada)		N/A			

female

male



modular, straight

Color of coding	Poles	Screw connection		Spring clamp connection		
		female	male	female	male	
■ black	2	96.021.6053.1	96.022.6053.1	96.021.2053.1	96.022.2053.1	
□ light gray	2	96.021.6053.0	96.022.6053.0	96.021.2053.0	96.022.2053.0	
pebble gray	2	96.021.6050.8	96.022.6050.8	96.021.2050.8	96.022.2050.8	
■ signal brown	2	96.021.6051.4	96.022.6051.4	96.021.2051.4	96.022.2051.4	

female

male





modular, angled 90°

Color of coding	Poles	Screw connection		Spring clamp connection	
		female	male	female	male
■ black	2	96.023.6053.1	96.024.6053.1	96.023.2053.1	96.024.2053.1
□ light gray	2	96.023.6053.0	96.024.6053.0	96.023.2053.0	96.024.2053.0
■ pebble gray	2	96.023.6050.8	96.024.6050.8	96.023.2050.8	96.024.2050.8
■ signal brown	2	96.023.6051.4	96.024.6051.4	96.023.2051.4	96.024.2051.4

female

male





Color of coding	Poles	Screw connecti	Screw connection		onnection	
■ black	3	96.031.6053.1	96.032.6053.1	96.031.2053.1	96.032.2053.1	
□ light gray	3	96.031.6053.0	96.032.6053.0	96.031.2053.0	96.032.2053.0	
■ leaves green	3	96.031.6055.7	96.032.6055.7	96.031.2055.7	96.032.2055.7	
■ light blue	3	96.031.6053.9	96.032.6053.9	96.031.2053.9	96.032.2053.9	
signal brown	3	96.031.6051.4	96.032.6051.4	96.031.2051.4	96.032.2051.4	

female

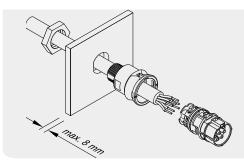
male





modular, angled 90°

Color of coding	Poles	Screw connection		Spring clamp connection	
■ black	3	96.033.6053.1	96.034.6053.1	96.033.2053.1	96.034.2053.1
□ light gray	3	96.033.6053.0	96.034.6053.0	96.033.2053.0	96.034.2053.0
■ leaves green	3	96.033.6055.7	96.034.6055.7	96.033.2055.7	96.034.2055.7
■ light blue	3	96.033.6053.9	96.034.6053.9	96.033.2053.9	96.034.2053.9
■ signal brown	3	96.033.6051.4	96.034.6051.4	96.033.2051.4	96.034.2051.4





TWIST PROTECTION

The flat section on the the thread prevents the connector from rotating!

Product	Hole Size	D	d	Panel thickness
RST20i	M20	20.4 -0.2	19.0 ^{-0.2}	8 mm
RST20i	M25	25.4 ^{-0.2}	23.9 -0.2	8 mm

RST20I, DEVICE CONNECTOR, M25, 2/3 POLES

TECHNICAL DATA							
	2/3 P	oles (screw)	2/3 Poles (spring)				
	IEC	c (UL) us	IEC	c (UL) us			
Cable Ø		6 - 10 mm / 10 - 14 ı	mm / 13 mm - 18 mm				
Voltage	250/400 V	600 V	250/400 V	600 V			
Current	20 A	20 A	20 A	20 A (USA) 15 A (Canada)			
Wire Size	0.75 - 6 mm ²	16 - 10 AWG (⑤ 16-12 AWG)	0.50 - 2.5mm ²	20 - 14 AWG			
Protection	IP69	Type 4X / 6P	IP69	Type 4X/6P			
Disconnect Under Load		400 Vac / 20 A (USA) 350 Vac / 20 A (Canada)		N/A			

female

male

Standard, straight





Color of coding	Poles	Screw connection		Spring clamp connection	
		female	male	female	male
■black	2	96.021.5053.1	96.022.5053.1	96.021.1053.1	96.022.1053.1
□ light gray	2	96.021.5053.0	96.022.5053.0	96.021.1053.0	96.022.1053.0
pebble gray	2	96.021.5050.8	96.022.5050.8	96.021.1050.8	96.022.1050.8
■ signal brown	2	96.021.5051.4	96.022.5051.4	96.021.1051.4	96.022.1051.4

female

male

Modular, angled 90°





Modulai, angleu 30						
Color of coding	Poles	Screw connection		Spring clamp connection		
		female	male	female	male	
■ black	2	96.023.6253.1	96.024.6253.1	96.023.2253.1	96.024.2253.1	
□ light gray	2	96.023.6253.0	96.024.6253.0	96.023.2253.0	96.024.2253.0	
■ pebble gray	2	96.023.6250.8	96.024.6250.8	96.023.2250.8	96.024.2250.8	
■ signal brown	2	96.023.6251.4	96.024.6251.4	96.023.2251.4	96.024.2251.4	

female

male

Standard, straight





Color of coding	Poles	Screw connection		Spring clamp connection	
		female	male	female	male
■black	3	96.031.5053.1	96.032.5053.1	96.031.1053.1	96.032.1053.1
□ light gray	3	96.031.5053.0	96.032.5053.0	96.031.1053.0	96.032.1053.0
■ leaves green	3	96.031.5055.7	96.032.5055.7	96.031.1055.7	96.032.1055.7
■light blue	3	96.031.5053.9	96.032.5053.9	96.031.1053.9	96.032.1053.9
■ signal brown	3	96.031.5051.4	96.032.5051.4	96.031.1051.4	96.032.1051.4

female

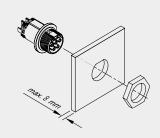
male

Modular, angled 90°





Modulai, aligica 50						
Color of coding	Poles	Screw connection female male		Spring clamp of female	onnection male	
■ black	3	96.033.6253.1	96.034.6253.1	96.033.2253.1	96.034.2253.1	
□ light gray	3	96.033.6253.0	96.034.6253.0	96.033.2253.0	96.034.2253.0	
■ leaves green	3	96.033.6255.7	96.034.6255.7	96.033.2255.7	96.034.2255.7	
■ light blue	3	96.033.6253.9	96.034.6253.9	96.033.2253.9	96.034.2253.9	
■ signal brown	3	96.033.6251.4	96.034.6251.4	96.033.2251.4	96.034.2251.4	





TWIST PROTECTION

The flat section on the the thread prevents the connector from rotating!

Product	Hole Size	D	d	Panel thickness
RST20i	M20	20.4 -0.2	19.0 ^{-0.2}	8 mm
RST20i	M25	25.4 ^{-0.2}	23.9 -0.2	8 mm

RST20I, DISTRIBUTOR, 2/3 POLES

TECHNICAL DATA			
Rated current:	20 A	Lockable:	self-locking (unlocking
Degree of protection (IP):	IP66/68 (3m;2h) / IP69		by tool)
	Type 4X / 6P	Contact us for part num	bers and additional options.



distribution block 11/30, parallel connection

Color of coding	Poles	With fastening option	Without fastening option
■ black	2	96.020.0153.1	96.020.0253.1
□ light gray	2	96.020.0153.0	96.020.0253.0
■ pebble gray	2	96.020.0150.8	96.020.0250.8
■ signal brown	2	96.020.0151.4	96.020.0251.4



distribution block 11 / 30, parallel connection, with fastening option

Color of coding	Poles	With fastening option	Without fastening option
■ black	3	96.030.0153.1	96.030.0253.1
□ light gray	3	96.030.0153.0	96.030.0253.0
■ leaves green	3	96.030.0155.7	96.030.0255.7
■ light blue	3	96.030.0153.9	
signal brown	3	96.030.0151.4	96.030.0251.4



multi-distribution unit 11 / 70, parallel connection, with fastening option

Color of coding	Poles	Part no.	
■ black	2/3	Distribution units made to specifications.	
■ signal brown	2/3	Please contact us for options.	



compact distributor 11 / 30, parallel connection, with fastening option

Color of coding	Poles	Part no.
■ black	2/3	Distribution units made to specifications.
		Please contact us for options.

RST20I, CONNECTOR, 4/5 POLES

SCREW CONNECTION

TECHNICAL DATA				
	4/5 F	Poles		
	IEC	c (UL) us		
Cable Ø	6 - 10 mm / 10 - 14 mm / 13 mm - 18 mm			
Voltage	250/400 V	600 V		
Current	20 A	20 A		
Wire Size	0.75 - 4 mm ²	18 - 14 AWG		
Protection	IP69	Type 4X / 6P		
Disconnect Under Load		350 Vac / 20 A (Canada only)		

male female





straight, for cables Ø 6-10 mm		female	male
Color of coding	Poles	Part no.	Part no.
■ black	4	96.041.4053.1	96.042.4053.1
□ light gray	4	96.041.4053.0	96.042.4053.0
■ signal brown	4	96.041.4051.4	96.042.4051.4

		female	male
Color of coding	Poles	Part no.	Part no.
■ black	5	96.051.4053.3	96.052.4053.1
□ light gray	5	96.051.4053.0	96.052.4053.0
■ light blue	5	96.051.4053.9	96.052.4053.9
■ turquoise blue	5	96.051.4053.6	96.052.4053.6
yellow	5	96.051.4053.2	96.052.4053.2
■ signal brown	5	96.051.4051.4	96.052.4051.4

female male





straight, for cal	bles Ø 10-14 mm	female	male
Color of coding	Poles	Part no.	Part no.
■ black	4	96.041.4153.1	96.042.4153.1
□ light gray	4	96.041.4153.0	96.042.4153.0
■ signal brown	4	96.041.4151.4	96.042.4151.4

		lemate	mate
Color of coding	Poles	Part no.	Part no.
■ black	5	96.051.4153.1	96.052.4153.1
□ light gray	5	96.051.4153.0	96.052.4153.0
■ light blue	5	96.051.4153.9	96.052.4153.9
■ turquoise blue	5	96.051.4153.6	96.052.4153.6
yellow	5	96.051.4153.2	96.052.4153.2
signal brown	5	96.051.4151.4	96.052.4151.4

female male





straight, for ca	bles Ø 13-18 mm	female	male
Color of coding	Poles	Part no.	Part no.
■ black	4	96.041.4553.1	96.042.4553.1
□ light grav	4	96.041.4553.0	96.042.4553.0

		female	male
Color of coding	Poles	Part no.	Part no.
■ black	5	96.051.4553.1	96.052.4553.1
□ light gray	5	96.051.4553.0	96.052.4553.0
■ light blue	5	96.051.4553.9	96.052.4553.9
■ turquoise blue	5	96.051.4553.6	96.052.4553.6
yellow	5	96.051.4553.2	96.052.4553.2
■ signal brown	5	96.051.4551.4	96.052.4551.4

female male





angled 90°, for cables Ø 6-10 mm		female
Color of coding	Poles	Part no.
■ black	4	96.143.0053.1
□ light gray	4	96.143.0053.0

		female	male
Color of coding	Poles	Part no.	Part no.
■ black	5	96.053.4053.1	96.054.4053.1
□ light gray	5	96.053.4053.0	96.054.4053.0
■ light blue	5	96.053.4053.9	96.054.4053.9
■ turquoise blue	5	96.053.4053.6	96.054.4053.6
■ signal brown	5	96.053.4051.4	96.054.4051.4

female male





angled 90°, for cables Ø 10-14 mm		female	male
Color of coding	Poles	Part no.	Part no.
■ black	4	96.143.0153.1	96.144.0153.1
□ light gray	4	96.143.0153.0	96.144.0153.0

Color of coding	Poles	Part no.	Part no.
■ black	5	96.053.4153.1	96.054.4153.1
□ light gray	5	96.053.4153.0	96.054.4153.0
■ light blue	5	96.053.4153.9	96.054.4153.9
turquoise blue	5	96.053.4153.6	96.054.4153.6
■ signal brown	5	96.053.4151.4	96.054.4151.4

RST20I, DEVICE CONNECTOR, M20, 4/5 POLES

SCREW CONNECTION

TECHNICAL DATA		
	4/5 Poles	
	IEC	c (UL) us
Thread Size	M20	/ M25
Voltage	250/400 V	600 V
Current	20 A	20 A
Wire Size	0.75 - 4 mm ²	18 - 14 AWG
Protection	IP69	Type 4X / 6P
Disconnect Under Load		350 Vac / 20 A (Canada)

female male





modular, straigh	nt	temale	male
Color of coding	Poles	Part no.	Part no.
■ black	4	96.041.6053.1	96.042.6053.1
□ light gray	4	96.041.6053.0	96.042.6053.0
■ signal brown	4	96.041.6051.4	96.042.6051.4

		female	male
Color of coding	Poles	Part no.	Part no.
■ black	5	96.051.6053.1	96.052.6053.1
□ light gray	5	96.051.6053.0	96.052.6053.0
■ light blue	5	96.051.6053.9	96.052.6053.9
■ turquoise blue	5	96.051.6053.6	96.052.6053.6
■ signal brown	5	96.051.6051.4	96.052.6051.4

female male





modular, angled	90°	female	male
Color of coding	Poles	Part no.	Part no.
■black	4	96.043.6053.1	96.044.6053.1
□ light gray	4	96.043.6053.0	96.044.6053.0

female

male

		Terrian	c mate
Color of coding	Poles	Part no	o. Part no.
■ black	5	96.053	3.6053.1 96.054.6053.1
□ light gray	5	96.053	3.6053.0 96.054.6053.0
■ light blue	5	96.053	3.6053.9 96.054.6053.9
■ turquoise blue	5	96.053	3.6053.6 96.054.6053.6
■ signal brown	5	96.053	3.6051.4 96.054.6051.4

RST2014, DEVICE CONNECTOR, M25, 4/5 POLES

SCREW CONNECTION

	4/5 Poles		
	IEC	c (UL) us	
Thread Size	M20 / M25		
Voltage	250/400 V	600 V	
Current	20 A	20 A	
Wire Size	0.75 - 4 mm ²	18 - 14 AWG	
Protection	IP69	Type 4X / 6P	
Disconnect Under Load		350 Vac / 20 A (Canada)	

female

male





standard, straight		female	male
Color of coding	Poles	Part no.	Part no.
■ black	4	96.041.5053.1	96.042.5053.1
□ light gray	4	96.041.5053.0	96.042.5053.0
■ signal brown	4	96.041.5051.4	96.042.5051.4

		lemate	mate
Color of coding	Poles	Part no.	Part no.
■ black	5	96.051.5053.1	96.052.5053.1
□ light gray	5	96.051.5053.0	96.052.5053.0
■ light blue	5	96.051.5053.9	96.052.5053.9
■ turquoise blue	5	96.051.5053.6	96.052.5053.6
signal brown	5	96.051.5051.4	96.052.5051.4

female

male





modular, angled	190°	female	male
Color of coding	Poles	Part no.	Part no.
■ black	4	96.043.6253.1	96.044.6253.1
□ light gray	4	96.043.6253.0	96.044.6253.0
■ signal brown	4	96.043.6251.4	96.044.6251.4

female

male

		Terriace	mate
Color of coding	Poles	Part no.	Part no.
■ black	5	96.053.6253.1	96.054.6253.1
□ light gray	5	96.053.6253.0	96.054.6253.0
■ light blue	5	96.053.6253.9	96.054.6253.9
■ turquoise blue	5	96.053.6253.6	96.054.6253.6
■ signal brown	5	96.053.6251.4	96.054.6251.4

RST20I, DISTRIBUTOR, 4/5 POLES

TECHNICAL DATA			
Rated current:	20 A	Lockable:	self-locking (unlocking
Degree of protection (IP):	IP66/68 (3m;2h) /IP69		by tool)
	Type 4V / 6D	Additional technical data	con facts P. data



compact distributor 11 / 30, parallel connection, with fastening option

compact distributor 11/30; paraticl conficction, with fastering option		
Color of coding	Poles	Part no.
■ black	4/5	Distribution units made to specifications.
		Please contact us for options.



compact distributor 11 / 20, parallel connection, with fastening option

Color of coding	Poles	Part no.
■ black	5	Distribution units made to specifications.
		Please contact us for options.

RST20I, CONNECTOR, 6/7 POLES

SCREW CONNECTION

Optional water seals on individual contacts for added protection when unmated. Contact us for details.

TECHNICAL DATA				
	6/7 Poles (screw)			
	IEC	c (Ū), us		
Cable Ø	6 - 10 mm / 10 - 1	6 - 10 mm / 10 - 14 mm / 13 - 18 mm		
Voltage	250/400 V	600 V		
Current	3 x 20 A + 4 x 5 A	3 x 20 A + 4 x 5 A (USA) 3 x 16 A + 4 x 2 A (Canada) *Contact us for additional combinations		
Wire Size	0.2 - 1.5mm²	20 - 14 AWG		
Protection	IP69	Type 4X/6P		

female

male





straight, for cables Ø 6-10 mm		female	male
Color of coding	Poles	Part no.	Part no.
turquoise blue	6	96.061.4053.6	96.062.4053.6
		female	male
- ' ' ''			
Color of coding	Poles	Part no.	Part no.
■ black	Poles 7	Part no. 96.071.4053.1	Part no. 96.072.4053.1
	Poles 7 7		
■ black	Poles 7 7 7	96.071.4053.1	96.072.4053.1

female

male





straight, for cables Ø 10-14 mm female male			
Color of coding	Poles	Part no.	Part no.
turquoise blue	6	96.061.4153.6	96.062.4153.6
		female	male
Color of coding	Poles	Part no.	Part no.
■ black	7	96.071.4153.1	96.072.4153.1
□ light gray	7	96.071.4153.0	96.072.4153.0
■ light blue	7	96.071.4153.9	96.072.4153.9
turquoise blue	7	96.071.4153.6	96.072.4153.6

female

male





angled 90°, for	cables Ø 6-10 mm	female	male
Color of coding	Poles	Part no.	Part no.
turquoise blue	6	96.063.4053.6	96.064.4053.6
		female	male
Color of coding	Poles	Part no.	Part no.
Color of coding ■ black	Poles 7	Part no. 96.073.4053.1	Part no. 96.074.4053.1
	Poles 7 7		
■ black	Poles 7 7 7	96.073.4053.1	96.074.4053.1

female

male





angled 90°, for	cables Ø 10-14 mm	female	male
Color of coding	Poles	Part no.	Part no.
turquoise blue	6	96.063.4153.6	96.064.4153.6
		female	male
Color of coding	Poles	Part no.	Part no.
cotor or county	1 0163	i ui ciioi	
■ black	7	96.073.4153.1	96.074.4153.1
	7		
■ black	7 7 7	96.073.4153.1	96.074.4153.1

RST20I, DEVICE CONNECTOR, M20, 6/7 POLES

SCREW CONNECTION

TECHNICAL DATA			
	6/7 Poles (screw)		
	IEC	c(UL)us	
Thread Size	M20	/ M25	
Voltage	250/400 V	600 V	
Current	3 x 20 A + 4 x 5 A	3 x 20 A + 4 x 5 A (USA) 3 x 16 A + 4 x 2 A (Canada) *Contact us for additional combinations	
Wire Size	0.2 - 1.5mm²	20 - 14 AWG	
Protection	IP69	Type 4X/6P	

female

Part no.

Part no.

female

Part no

96.061.6053.6

96.071.6053.1

96.071.6053.0

96.071.6053.9

96.071.6053.6

Part no. 96.062.6053.6

Part no.

96.072.6053.1

96.072.6053.0

96.072.6053.9

96.072.6053.6

female

male





	9		
١	í	1	
	- 33	,	

modular, straig	ht
Color of coding	F
■ turquoise blue	(
modular, straig	ht
Calanafaadhaa	

modular, Straight		
Poles		
7		
7		
7		
7		

Poles





modular, angled 90°		female	male
Color of coding	Poles	Part no.	Part no.
turauoise blue	6	96.063.6053.6	96.064.6053

modular, angled	190°	female	male
Color of coding	Poles	Part no.	Part no.
■ black	7	96.073.6053.1	96.074.6053.1
□ light gray	7	96.073.6053.0	96.074.6053.0
■ light blue	7	96.073.6053.9	96.074.6053.9
■ turquoise blue	7	96.073.6053.6	96.074.6053.6

RST2017, DEVICE CONNECTOR, M25, 7 POLES

modular, straight

Color of coding

SCREW CONNECTION

female

male





	٠,
in.	
	m
7.1	Co

cotor or couring	1 0105	. a. c	
■turquoise blue	6	96.061.6253.6	96.062.6253.6
modular, straigh	t	female	male
Color of coding	Poles	Part no.	Part no.
■ black	7	96.071.6253.1	96.072.6253.1
□ light gray	7	96.071.6253.0	96.072.6253.0
■ light blue	7	96.071.6253.9	96.072.6253.9
turauoise blue	7	96 071 6253 6	96 072 6253 6

female

male





modular, angled	d 90°	female	male
Color of coding	Poles	Part no.	Part no.
■ turquoise blue	6	96.063.6253.6	96.064.6253.6
	1000	famala	

modular, angled	90°	female	male
Color of coding	Poles	Part no.	Part no.
■black	7	96.073.6253.1	96.074.6253.1
□ light gray	7	96.073.6253.0	96.074.6253.0
■ light blue	7	96.073.6253.9	96.074.6253.9
turquoise blue	7	96.073.6253.6	96.074.6253.6

male

Part no

RST20I, CONNECTOR, 6/7 POLES

SCREW CONNECTION

TECHNICAL DATA			
	6/7 Poles (screw)		
	IEC	c (U _L) us	
Cable Ø	6 - 10 mm / 10 - 14 mm		
Voltage	250/400 V	600 V	
Current	3 x 20 A + 4 x 5 A	3 x 20 A + 4 x 5 A (USA) 3 x 16 A + 4 x 2 A (Canada)	
Wire Size	0.2 - 1.5mm²	20 - 14 AWG	
Protection	IP69	Type 4X/6P	

female male





splitter connector, for cables Ø 6-10 mm		female	
Color of coding	Poles	Part no.	
turquoise blue	6	96.061.4253.6	
		female	male
Color of coding	Poles	Part no.	Part no.
■ black	7	96.071.4253.1	96.072.4253.1
□ light gray	7	96.071.4253.0	
■ light blue	7	96.071.4253.9	
turquoise blue	7	96.071.4253.6	96.072.4253.6

female



splitter connec	tor, for cables Ø 10-14 mm	female
Color of coding	Poles	Part no.
turquoise blue	6	96.061.4353.6
		female
Color of coding	Poles	Part no.
■ black	7	96.071.4353.1
□ light gray	7	96.071.4353.0
■ light blue	7	96.071.4353.9
turquoise blue	7	96.071.4353.6

RST2513, CONNECTOR, 3 POLES

SCREW CONNECTION

TECHNICAL DATA			
	3 Poles (Screw)		
	IEC	c(U) _{US}	
Cable Ø	6 - 10 mm / 10 - 14 mm / 13 mm - 18 mm		
Voltage	250/400 V	600 V	
Current	25 A	25 A	
Wire Size	0.75 - 6 mm²	12 AWG Solid	
Protection	IP69	Type 4X / 6P	

female

male



Color of coding		
concrete gray		

concrete gray

female male Part no. Part no. 96.031.4054.3 96.032.4054.3



straight, for cables Ø 10-14 mm Color of coding Poles female male Part no. Part no. concrete gray 96.031.4154.3 96.032.4154.3

female

male

male

straight, for ca	bles Ø 13-18 mm
Color of coding	Poles

3

straight, for cables Ø 6-10 mm

female male Part no. Part no.

96.032.4554.3

96.031.4554.3





female



f cc
ete
d 9
d 9 f co

angled 90°, for cables Ø 6-10 mm		female	male
Color of coding	Poles	Part no.	Part no.
concrete gray	3	96.033.4054.3	96.034.4054.3

angled 90°, for cables Ø 10-14 mm		female	male
Color of coding	Poles	Part no.	Part no.
concrete gray	3	96.033.4154.3	96.034.4154.3

RST2513, CONNECTOR, 3 POLES

SCREW CONNECTION

female



splitter connector, for cables Ø 6-10 mm		female
Color of coding	Poles	Part no.
concrete gray	3	96.031.4254.3

RST2513, DEVICE CONNECTOR, M20, 3 POLES

SCREW CONNECTION

TECHNICAL DATA			
	3 Poles (Screw)		
	IEC	c (UL) us	
Thread Size	M20 / M25		
Voltage	250/400 V	600 V	
Current	25 A	25 A	
Wire Size	0.75 - 6 mm²	12 AWG Solid	
Protection	IP69	Type 4X / 6P	

female

male







female male

modular, angled 90°		female	male
Color of coding	Poles	Part no.	Part no.
concrete grav	3	96.033.6054.3	96.034.6054.3





RST2513, DEVICE CONNECTOR, M25, 3 POLES

SCREW CONNECTION

female

male





standard, straigh	nt	female	male
Color of coding	Poles	Part no.	Part no.
concrete gray	3	96.031.5054.3	96.032.5054.3

female

male

modular, angle	d 90°	female	male
Color of coding	Poles	Part no.	Part no.
concrete gray	3	96.033.6254.3	96.034.6254.3





Technical details are subject to change wieland 27

RST2515, CONNECTOR, 5 POLES

SCREW CONNECTION

TECHNICAL DAT	A		
	5 Poles (Screw)		
	IEC	c (UL) us	
Cable Ø	6 - 10 mm / 10 - 14 r	6 - 10 mm / 10 - 14 mm / 13 mm - 18 mm	
Voltage	250/400 V	600 V	
Current	25 A	25 A	
Wire Size	0.75 - 6 mm²	12 AWG Solid	
Protection	IP69	Type 4X / 6P	

female male







straight, for cal	oles Ø 10-14 mm	female	male
Color of coding	Poles	Part no.	Part no.
concrete gray	5	96.051.4154.3	96.052.4154.3

female male

straight, for ca	bles Ø 13-18 mm	female	male
Color of coding	Poles	Part no.	Part no.
Concrete gray	5	96 051 4554 3	96 052 4554 3





RST2515, CONNECTOR, 5 POLES

SCREW CONNECTION

female



splitter connect	or, for cables Ø 6-10 mm	female
Color of coding	Poles	Part no.
■ concrete gray	5	99.584.0000.7
splitter connect	or, for cables Ø 10-14 mm	female
splitter connect Color of coding	or, for cables Ø 10-14 mm Poles	female Part no.

RST2515, DEVICE CONNECTOR, M20, 5 POLES

SCREW CONNECTION

TECHNICAL DATA	4		
	5 Poles (Screw)		
	IEC	c (UL) us	
Thread Size	M20 ,	M20 / M25	
Voltage	250/400 V	600 V	
Current	25 A	25 A	
Wire Size	0.75 - 6 mm²	12 AWG Solid	
Protection	IP69	Type 4X / 6P	

female male







female male



modular, angled	l 90°	female	male
Color of coding	Poles	Part no.	Part no.
concrete grav	5	96.053.6054.3	96.054.6054.3

RST25I5, DEVICE CONNECTOR, M25, 5 POLES

SCREW CONNECTION

female male standard, straight female





standard, straig	ht	temale	male
Color of coding	Poles	Part no.	Part no.
concrete gray	5	96.051.5054.3	96.052.5054.3

female male



modular, angled	90°	female	male
Color of coding	Poles	Part no.	Part no.
concrete gray	5	96.053.6254.3	96.054.6254.3

RST16I, CABLE ASSEMBLY, 2-5 POLES



TECHNICAL DATA

Rated current: 16 A Degree of protection (IP): Type 4X / 6P

Lockable: Self-locking (unlocking

by hand)

Type of construction: Cable screw gland All codings possible Color of coding:

Poles: 2 to 5 Combinations:

Male to female, male to

free end, and female to

free end

Approvals: .**91**

Contact us for part numbers and additional

Cable type can be selected according to application, by making use of most widely used North American cable types, such as SJOW, STOW, SOOW, or TC-ER.

RST20I, CABLE ASSEMBLY, 2-7 POLES



TECHNICAL DATA

Rated current: $16\,\mathrm{A}\,\mathrm{or}\,20\,\mathrm{A}$ Degree of protection (IP): Type 4X / 6P self-locking (unlocking Lockable:

by tool)

Type of construction: Cable screw gland

Color of coding: All codings possible Poles:

2 to 7

Combinations: Male to female, male


to free end, and female to free end

Approvals:

Contact us for part numbers and additional

options.

Cable type can be selected according to application, by making use of most widely used North American cable types, such as SJOW, STOW, SOOW, or TC-ER.



RST20/25, ACCESSORIES





cover piece, tethered

Color	Poles	for Male	for Female
■ black	2/3	99.416.6205.2	99.414.6205.2
□ light gray	2/3	99.415.6205.2	99.413.6205.2





cover piece, tethered

Color	Poles	for Male	for Female
■ black	4/5	99.532.0000.7	99.530.0000.7
□ light gray	4/5	99.531.0000.7	99.529.0000.7





cover piece, thethered

Color	Poles	for Male	for Female
■ black	6/7	99.591.0000.7	99.589.0000.7





cover piece, untethered

Color	Poles	for Male	for Female
■ black	2/3	05.564.4453.1	Z5.564.4553.1
□ light gray	2/3	05.564.4453.0	Z5.564.4553.0





cover piece, untethered

Color	Poles	for Male	for Female
■ black	4/5	05.565.9953.1	Z5.565.9853.1
□ light gray	4/5	05.565.9953.0	Z5.565.9853.0





cover piece, untethered

Color	Poles	for Male	for Female	
■ black	6/7	75 569 5353 1	75 569 5253 1	

Technical details are subject to change wieland 31

RST20/25, ACCESSORIES



manual disconnect tool, for connectors 2 to 5 poles

Color	Part no.
■black	05.564.8653.1
■ leaves green	05.564.8653.7
concrete gray	05.564.8653.3

manual disconnect tool, for connectors 6 and 7 poles

Color	Part no.
■ black	06.562.8753.0



locking slide - safety Clip

Color	Part no.
■ black	05.583.2900.1
concrete gray	05.583.2900.3



sealing ring

Color	Ø Size	Part no.
■ black	6 - 10 mm	05.565.0400.0
■ black	8 - 12 mm	06.564.0383.0
■ black	10 - 14 mm	05.565.0500.0
■ black	13 - 18 mm	05.565.2600.0



mounting plate, for splitter connectors

Color	Part no.
■ black	01.006.1553.1
□ light gray	01.006.1553.0



sample case, RST20i2...i7

Part no.

99.431.0000.0



FEATURES

- + 4 and 5 poles
- + 53 A rated current
- + Mechanical coding

APPLICATIONS

- + Outdoor and other areas that require a high degree of protection against the ingress of water & dust
- + Higher electrical loads
- + Ideal for applications requiring a lot of power such as server farms
- + Anywhere fast changes and modular designs are needed

RST50I, CONNECTOR, 4/5 POLES

SCREW CONNECTION

TECHNICAL DAT	A	
	4/5 Pole	s (screw)
	IEC	c ® us
Cable Ø	15 - 25 mm	/ 20 - 32 mm
Voltage	250/400 V	600 V
Current	50 A	53 A
Wire Size	4 - 16 mm²	12 - 6 AWG
Protection	IP 66/67/69	Type 6P

female male





straight, for cab	les Ø 15-25 mm	female	male
Color of coding	Poles	Part no.	Part no.
■ black	4	97.041.4053.1	97.042.4053.1
		female	male
Color of coding	Poles	female Part no.	male Part no.

female male





straight, for cab	oles Ø 20-32 mm	female	male
Color of coding	Poles	Part no.	Part no.
■ black	4	97.041.4253.1	97.042.4253.1
		female	male
Color of coding	Poles	female Part no.	male Part no.

RST50I, DEVICE CONNECTOR, M32, 4/5 POLES

SCREW CONNECTION

female







standard, straight, fixed in position		female	male
Color of coding	Poles	Part no.	Part no.
■ black	4	97.041.5553.1	97.042.5553.1
		female	male
Color of coding	Poles	female Part no.	male Part no.

female

male





standard, straight, not fixed in position		female	male
Color of coding	Poles	Part no.	Part no.
■ black	4	97.041.5053.1	97.042.5053.1
		female	male
Color of coding	Poles	female Part no.	male Part no.

RST50, ACCESSORIES



cover cap

Color	Part no.
■ black	Z5.567.5653.0



adapter ring, M40

Color	Part no.
■ black	05.568.1853.0



sample case, RST50i5

Part no. 99.628.0000.0

CABLE GLANDS + VENTED PLUGS

AFFORDABLE SEALING TECHNOLOGY FOR OUTDOOR APPLICATIONS

Cable glands and fittings provide strain relief for cables and high protection against dirt, dust, water and other liquids for electric and electronic systems, up to IP 68/4X. **Ventilation glands & plugs**, also known as Pressure Balance Elements (PBEs), balance the pressure difference between inside and outside of an enclosure. At the same time, these devices provide a high degree of protection of up to IP 67/4X. This prevents corrosion and water condensation inside the enclosure and **extends the lifetime of the entire system**.



CABLE GLANDS

Affordable strain relief and protection against water, dirt and dust.

IP 68/4X



VENTED GLANDS

Cable gland and PBE (pressure balancing element) in one product!

IP 67/4X



VENTED PLUGS (PBE)

Allows air to move, balancing pressure, while keeping water out.

IP 67/4X

EASY SNAP-IN!

Snap-in makes installation a breeze



BENEFITS

- ► High IP rating with gas permeability
- Strain Relief + enclosure protection
- Extended system lifetime
- Perfect fit with a range of sizes

FEATURES AT A GLANCE

- ► IP 67/68/4X
- ➤ Temperature range of -20 °C to +100 °C and UV protection
- Snap-in technology for device mounting
- Available in plastic (polyamide) and brass (nickel plated)
- Sizes in metric, PG, and NPT

36



NORTH AMERICAN HEADQUARTERS

Wieland Electric Inc. 2889 Brighton Road, Oakville Ontario, Canada L6H 6C9

Tel +1 905 829 8414 Fax +1 905 829 8413 technical.support@wieland-electric.com

34.205.0166 04/21

Worldwide in over 70 Countries:

www.wielandinc.com